The Status of Women in Florida by County: **Poverty & Opportunity**

In Florida and across the country, women are making great strides. More women are earning bachelor's degrees and women's entrepreneurship is growing rapidly. Yet, too many women and girls live in poverty with limited access to education, health care, and other important supports that would allow them to achieve economic stability. The Status of Women in Florida by County: Poverty & Opportunity is the first in a series produced by the Institute for Women's Policy Research and commissioned by Florida Women's Funding Alliance, an affinity group of Florida Philanthropic Network. This research aims to provide critical data that can help to build economic security and overall well-being among the state's women and girls.

Key Findings



Since the 2004 publication of The Status of Women in the States, Florida's grade of D+ on the Poverty & Opportunity Composite Index has remained unchanged. Florida

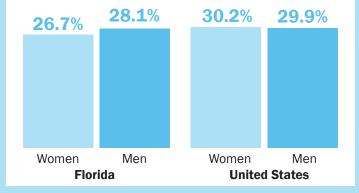
currently ranks 33rd out of the 50 states plus D.C.



Higher Education

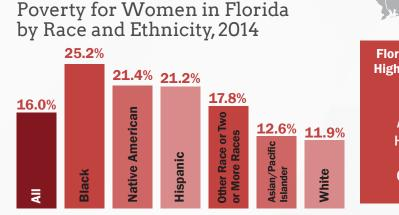
More than one in four Florida women aged 25 and older has a bachelor's degree or higher, compared with 28.1 percent of Florida men. Women's lower educational attainment in Florida differs from the pattern nationally, where women aged 25 and older are slightly more likely than their male counterparts to hold at least a bachelor's degree. Florida ranks in the bottom third of the nation for the percent of women with a bachelor's degree or higher.

% of residents aged 25 and older with bachelor's degree or higher, 2014



Poverty

In Florida, 15.4 percent of women aged 18 and older live in poverty, placing the state among the bottom third in the country. More than one in four women live in poverty in five Florida counties.

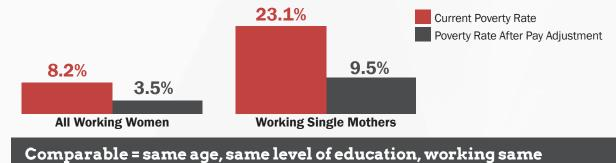


Florida Counties with Highest Poverty Rates for Women Hardee 29.0% Alachua 26.4% Hamilton 26.3% DeSoto 25.8% Gilchrist 25.4%

Poverty & the Gender Wage Gap

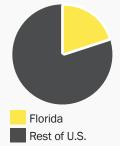
Current Poverty Rate and Estimated Rate if Working Women and Working Single Mothers Earned the Same as Comparable Men

If working women in Florida aged 18 and older were paid the same as comparable men, the poverty rate among all working women would fall by more than half, from 8.2 percent to 3.5 percent.



Health Insurance

567,000 Adults in Florida Fall in Insurance Coverage Gap



Of the approximately 2.9 million adults in the United States in the insurance coverage gap - those with income between Medicaid eligibility and 100 percent of the federal poverty level -20percent, or 567,000, live in Florida.

Health Insurance Coverage by Race and Ethnicity, Florida Women Aged 18-64

number of hours, same urban/rural status

Women's coverage rates are higher than men's in every racial and ethnic group. Florida ranks 50th in the nation for its share of nonelderly women with health insurance (78.3 percent), well below the national average of 85.4 percent.



*N*omen's Business Ownership

Public Assistance & Social Security

Florida is among the states with the largest number of women-owned businesses and the greatest growth in women-owned businesses. In 2012, women owned 38.5 percent of Florida businesses, earning the state a ranking of fifth in the nation.

Distribution of Women- and Men-Owned Businesses by Gender and Race/Ethnicity, Florida, 2012

	Women-Owned	Men-Owned
Number of Businesses	807,817	1,084,885
White	74.0%	84.4%
Black	18.4%	9.0%
Asian	4.1%	3.7%
Native American	0.7%	0.6%



In 2012, Florida ranked fifth in the nation for women-owned businesses

Counties with the highest share of women-owned businesses, 2014 Okeechobee 41.7% Gilchrist 42.0% Hendry 43.2% **Osceola 42.0%** Taylor 41.7%



SNAP Participation, Florida and the United States




Nearly one in five Floridians, or 19.5 percent, participate in the Supplemental Nutrition Assistance Program (SNAP or food stamps), compared with nearly one in seven, or 14.5 percent of the U.S. population.

TANF Participation, Florida and the United States

17% Adults	83% Children
28% Adults	72% Children

In Florida, over 48,000 families with children receive TANF cash assistance. There are about 83,000 individual recipients; of those about 70,000 (or 83 percent) are children and 14,000 (or 17 percent) are adults. In the United States overall, 72 percent of TANF recipients are children and 28 percent are adults.

Average Monthly Social Security Benefits in Florida





💦 Florida Philanthropic Network

Source: Anderson, Julie, Cynthia Hess. 2016. The Status of Women in Florida by County: Poverty & Opportunity. Report, IWPR #R475. Washington, DC: Institute for Women's Policy Research. Map of Florida with Counties by FreeVectorMaps.com